# Biogeography and the Cambrian radiation of arachnomorph arthropods

# JONATHAN R. HENDRICKS & BRUCE S. LIEBERMAN

HENDRICKS, J.R. & LIEBERMAN, B.S., 2007:12:21. Biogeography and the Cambrian radiation of arachnomorph arthropods. *Memoirs of the Association of Australasian Palaeontologists 34*, 461-471. ISSN 0810-8889.

Biogeographic patterns in primarily Cambrian arachnomorph taxa are investigated using a recently constructed phylogenetic hypothesis in order to explore the biogeographic context of the Cambrian radiation. A modified version of Brooks Parsimony Analysis is employed to elucidate patterns of vicariance and geodispersal in taxa from six regions (Laurentia, Baltica, Siberia, Australia, Africa and China). Well resolved vicariance and geodispersal trees are very similar and reconstruct Laurentia and China as sister areas. This close area relationship between Laurentia and China provides extensive evidence for congruent vicariance and range expansion in Cambrian arachnomorphs, while data from trilobites do not show this pattern. Our results imply that cyclic events (such as sea-level change), in conjunction with dispersal ability, may have been more important than tectonic events in generating the biogeographic patterns we observed in Cambrian arachnomorphs. Further, the greater degree of dispersal in various non-trilobite arachnomorph lineages relative to trilobites is correlated with greater extinction resistance across the early-Middle Cambrian boundary.

Jonathan R. Hendricks (jrhendri@ku.edu), Department of Geology, 1475 Jayhawk Boulevard, 120 Lindley Hall, University of Kansas, Lawrence, 66045-7613, USA; Bruce S. Lieberman (blieber@ ku.edu), Department of Geology and Natural History Museum and Biodiversity Research Center, 1475 Jayhawk Boulevard, 120 Lindley Hall, University of Kansas, Lawrence, 66045-7613, USA. Received 29 October 2007.

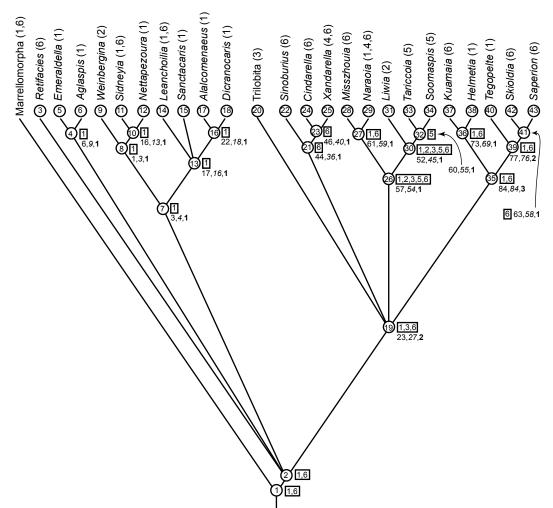
Keywords: Arachnomorpha, Arthropoda, Cambrian radiation, geodispersal, macroevolution, palaeobiogeography, phylogeny, tectonics, vicariance.

ONE of John Shergold's abiding research interests, and an area in which he made fundamental contributions to the fields of palaeontology and geology, was the study of Cambrian arthropods in general, and trilobites in particular (e.g., Shergold 1977, 1988, 1991; Shergold *et al.* 1990; Shergold & Laurie 1997). Here we focus on what Cambrian arthropods, including trilobites, can tell us about the nature of evolutionary and biogeographic patterns, and their relationship to geological changes, during a key episode in the history of life, the Cambrian radiation. The first appearance of animal life in Cambrian strata has stimulated the curiosity of naturalists ever since Buckland (1836). A growing body of evidence, from studies of molecular sequence evolution to trilobite biogeography, supports the hypothesis that bilaterian lineages originated and began to diverge at the end of the Neoproterozoic, perhaps a few tens of millions of years before their first appearance in the fossil record (e.g., Meert & Lieberman 2004; Peterson et al. 2004).

Much recent attention has focused on the roles that extrinsic environmental or geological

factors may have played in the Cambrian radiation (Hoffman 1991; Knoll 1996; Dalziel 1997; Lieberman 1997; Veevers et al. 1997; Hoffman et al. 1998). The late Neoproterozoic to early Cambrian was a period of substantial tectonic activity and Meert & Lieberman (2004; also see references therein) provided a recent review of these events, which are briefly recounted here. The supercontinent Rodinia broke apart ca. 750 Ma, with major rifting occurring between western Laurentia and Gondwana (Australia, East Antarctica and South China). Around 600 Ma. the ephemeral supercontinent Pannotia formed. Pannotia rifted apart during the subsequent 50 million years (550-600 Ma), resulting in four distinct land masses by the beginning of the Cambrian: Laurentia; Baltica (Scandinavia and eastern Europe); Siberia; and Gondwana (including South America, Africa, Antarctica, Australia, India, North and South China, Avalonia, and western and central Europe).

Of interest here are the roles that tectonic factors may have played in the early evolution and radiation of arachnomorph arthropods, which



*Fig. 1.* Combined phylogenetic hypothesis (Hendricks & Lieberman in press) of arachnomorph relationships (strict consensus of 12 most parsimonious trees, each of 78 steps and with CI = 0.62 and RI = 0.75; the consensus has 82 steps) and area cladogram resulting from substituting biogeographic character states for taxon names and mapping biogeographic characters to ancestral nodes. Numbers adjacent to taxon names refer to geographic occurrence records (also see Table 1): 1) Laurentia; 2) Baltica; 3) Siberia; 4) Australia; 5) Africa; and 6) China. Geographic data for "Marrellomorpha" are derived from *Marrella* and geographic data for *Weinbergina* are derived from *Eolimulus* and *Paleomerus* (see text for details); further, "Trilobita" represents a sister-group relationship found for *Eoredlichia* and *Olenoides* by Hendricks & Lieberman (in press). Numbers in boxes are biogeographic regions reconstructed at ancestral nodes using Fitch (1971) optimisation as described by Lieberman (2000). Numbers in circles refer to nodes or terminals developed into biogeographical characters shown in Tables 2 and 3. Numbers in boxes are support values [normal type, bootstrap support (Felsenstein 1985); italicised type, jackknife support (Farris *et al.* 1996); bold type, Bremer support (Bremer 1988, 1994)] calculated for the phylogenetic hypothesis of Hendricks & Lieberman (in press, fig. 3).

include trilobites, chelicerates and many poorly scleritised, enigmatic arthropods only known from Burgess Shale-type deposits. Our study considers over 20 relevant, early Palaeozoic arachnomorph taxa. It was not possible, however, to consider every taxon that has been treated as an arachnomorph (or close relative) in our study. For example, we did not explore the phylogenetic position of the pycnogonids relative to Cambrian arachnomorphs and crown-group chelicerates. Biogeographic patterns in these other taxa are outside the scope of this paper, and the interested reader is referred to discussions on the phylogenetic status of the arachnomorphs by Wills *et al.* (1998), Edgecombe & Ramsköld (1999), Budd (2002), Cotton & Braddy (2004), Scholtz & Edgecombe (2006) and Hendricks & Lieberman (in press), and references therein.

It has been previously demonstrated (Lieberman 2003a, b; Lieberman & Meert 2004; Meert & Lieberman 2004) that vicariant biogeographic patterns (those involving the fragmentation of geographic areas, with subsequent lineage diversification and range contraction) in early Cambrian trilobites are congruent with the 600-550 Ma breakup of Pannotia. Further, analyses of patterns of geodispersal (those involving the joining of geographic areas, with subsequent range expansion) in early Cambrian trilobites show little evidence for significant amounts of congruent dispersal or range expansion between tectonic regions (Lieberman 2003a; Lieberman & Meert 2004; Meert & Lieberman 2004). Indeed, many early Cambrian trilobites are highly endemic. For example, among more than 100 species of early Cambrian olenelline trilobites, all were confined to a single craton and only one species occurred in more than one tectonic basin (Lieberman 1997, 1999, 2001, 2003c). On the face of it, however, this pattern of endemicity is not present in many of the Cambrian Burgess Shale-type arthropod taxa, including many non-trilobite arachnomorphs; for instance, some of these taxa are known to occur in multiple tectonic basins (Lieberman 2003c). Here we use new analyses to study biogeographic patterns of vicariance and geodispersal in primarily Cambrian arachnomorphs in order to better understand the biogeographic context of the Cambrian radiation and to consider how these patterns compare to those that have been previously observed in trilobite taxa.

### METHODS AND MATERIALS

A variety of methods have been developed to explore phylogenetic biogeographic patterns (e.g., Ebach & Edgecombe 2001). Our study utilised a modified version of Brooks Parsimony Analysis (BPA) to consider biogeographic patterns in Cambrian arachnomorphs; this method was chosen because it allows examination of both patterns of vicariance and patterns of geodispersal. The modified BPA methodology used here has been described in detail previously (Lieberman & Eldredge 1996; Lieberman 1997, 2000). The method relies on first constructing an area cladogram by replacing the terminal taxa from a phylogenetic hypothesis with the geographic regions occupied by those taxa. Geographic occurrences are then reconstructed at the nodes of the cladogram using Fitch (1971) optimisation (see Lieberman, 2000, p. 121-123), a parsimony algorithm. Once constructed, information from the area cladogram is used to explore how the geographic distributions of taxa changed during cladogenesis by creating two data matrices: one designed to retrieve congruent

episodes of vicariance; the other designed to retrieve congruent episodes of geodispersal. Each data matrix is then individually analysed using a parsimony algorithm. The results are expressed as a most parsimonious tree (or consensus tree) depicting, respectively, the best supported congruent patterns of vicariance and the best supported congruent patterns of geodispersal in the data. A recently constructed phylogenetic hypothesis for mostly Cambrian, Palaeozoic arachnomorph taxa (Hendricks & Lieberman in press) forms the basis of this study. Our phylogenetic hypothesis (see Fig. 1) was built by modification of, and addition to, a character matrix previously published by Edgecombe & Ramsköld (1999) and included a total of 26 terminal taxa. The topology shown (Fig. 1) is the strict consensus (with all unsupported nodes collapsed) of 12 most parsimonious trees, each of 78 steps.

Some changes were made to the phylogenetic hypothesis of Hendricks & Lieberman (in press) for the purposes of the present study. In particular, because the goal of the present study was to deduce patterns of biogeography in Cambrian arachnomorphs (see Table 1), two of the Devonian-aged terminal taxa were replaced on the tree by Cambrian taxa considered to be either nearly equivalent or closely related. These two changes included: 1) replacing the composite outgroup terminal "Marrellomorpha", which comprises both the Cambrian taxon *Marrella* and the Devonian taxon *Mimetaster*. with just *Marrella*; and 2) substituting either *Eolimulus* or *Paleomerus*, both Cambrian taxa, for the Devonian chelicerate Weinbergina. We acknowledge that because information about the appendages of *Eolimulus* and *Paleomerus* are lacking, their phylogenetic positions cannot be confidently established. For the purposes of the present study, however, we assume that one (or both) may be on the xiphosuran stem lineage and are thus appropriate placeholders for Weinbergina, especially because all three taxa share a similar palaeogeographic provenance (Baltica). Additionally, the trilobite genera Eoredlichia and Olenoides, found to be sister taxa in the earlier analysis, were fused into a single terminal labeled here simply as "Trilobita" (as shown in Fig. 1). With the exceptions of the Ordovician taxa *Tariccoia* and *Soomaspis*, these changes resulted in all terminal taxa being Cambrian in age.

Global geographic occurrence data for all taxa considered in this study were collected from a comprehensive review of the relevant literature, especially the work of Raasch (1939), Bergström (1968), Dzik & Lendzion (1988), Hammann *et* 

Alacomenaeus Simonetta, 1970   Robiso     Alacomenaeus Simonetta, 1970   Robiso     Cindarella Chen, Ramsköld,   Edgecombe & Zhou in Chen et     Edgecombe & Zhou in Chen et   al., 1996     Dicranocaris Briggs et al., in   Briggs     press   Briggs     Emeraldella Walcott, 1912   Robiso     Eolimulus Bergström, 1968   (Placeholder for Weinbergina)     Helmetia Walcott, 1918   Briggs     Kuamaia Hou, 1987   Robiso     Leanchoilia Walcott, 1912   Robiso     Marrella Walcott, 1912   Robiso     Misszhouia Chen et al., 1997   Briggs     Maraoia Walcott, 1912   Robiso     Nettapezoura Briggs et al., in   Briggs     Press   Paleomerus Størmer, 1956	aasch 1939 nn 1991; Briggs <i>t al.</i> 1994 s <i>et al.</i> in press on 1991; Briggs <i>t al.</i> 1994 gs <i>et al.</i> 1994 nn 1991; Briggs <i>t al.</i> 1994 gs <i>et al.</i> 1994	Bergström 1968 Dzik & Lendzion 1988				Hou et al. 2004 Hou et al. 2004 Zhao et al. 2002; Hou et al. 2004 Zhao et al. 2004
Alaicomenaeus Simonetta, 1970   et     Cindarella Chen, Ramsköld,   Edgecombe & Zhou in Chen et   al., 1996     Joiranocaris Briggs et al., in   Briggs     press   Emeraldella Walcott, 1912   Robiso     Eolimulus Bergström, 1968   Helmetia Walcott, 1918   Briggs     Kuamaia Hou, 1987   Robiso   et     Liwia Dzik & Lendzion, 1988   Marrella Walcott, 1912   Robiso     Misszhouia Chen et al., 1997   Brigg   Maraoia Walcott, 1912   Brigg     Naraoia Walcott, 1912   Robiso   Brigg   Marsella Walcott, 1917     Maraoia Walcott, 1912   Brigg   Brigg   Brigg     Maraoia Walcott, 1912   Brigg   Brigg     Maraoia Walcott, 1912   Briggs   Brigg     Nettapezoura Briggs et al., in   Briggs   Briggs     Paleomerus Størmer, 1956   Briggs   Briggs	t al. 1994 s et al. in press on 1991; Briggs t al. 1994 gs et al. 1994 on 1991; Briggs t al. 1994 gs et al. 1994	1968 Dzik & Lendzion				Hou <i>et al.</i> 2004 Zhao <i>et al.</i> 2002; Hou <i>et al.</i> 2004 Zhao <i>et al.</i> 2004 Zhao <i>et al.</i> 2002 Hou <i>et al.</i> 2004;
Edgecombe & Zhou in Chen et     al., 1996     Dicranocaris Briggs et al., in     press     Emeraldella Walcott, 1912     For Sigging et al., in     Press     Briggs     Eolimulus Bergström, 1968     (Placeholder for Weinbergina)     Helmetia Walcott, 1918     Kuamaia Hou, 1987     Leanchoilia Walcott, 1912     Robiso     et     Liwia Dzik & Lendzion, 1988     Marrella Walcott, 1912     Misszhouia Chen et al., 1997     Naraoia Walcott, 1912     Robiso     et al.     Okaraoia Walcott, 1912     Robiso     Press     Paleomerus Størmer, 1956	n 1991; Briggs t al. 1994 gs et al. 1994 n 1991; Briggs t al. 1994 gs et al. 1994	1968 Dzik & Lendzion				Hou <i>et al.</i> 2004 Zhao <i>et al.</i> 2002; Hou <i>et al.</i> 2004 Zhao <i>et al.</i> 2004 Zhao <i>et al.</i> 2002 Hou <i>et al.</i> 2004;
al., 1996     Dicranocaris Briggs et al., in press     Emeraldella Walcott, 1912     Robiso et al., in press     Eolimulus Bergström, 1968 (Placeholder for Weinbergina)     Helmetia Walcott, 1918     Briggs     Kuamaia Hou, 1987     Leanchoilia Walcott, 1912     Robiso et al., 1912     Liwia Dzik & Lendzion, 1988     Marrella Walcott, 1912     Misszhouia Chen et al., 1997     Naraoia Walcott, 1912     Robiso et al. 1     Orazia Walcott, 1912     Robiso press     Paleomerus Størmer, 1956	n 1991; Briggs t al. 1994 gs et al. 1994 n 1991; Briggs t al. 1994 gs et al. 1994	1968 Dzik & Lendzion				Hou <i>et al.</i> 2004 Zhao <i>et al.</i> 2002; Hou <i>et al.</i> 2004 Zhao <i>et al.</i> 2004 Zhao <i>et al.</i> 2002 Hou <i>et al.</i> 2004;
Dicranocaris Briggs et al., in press Briggs   Emeraldella Walcott, 1912 Robiso et   Eolimulus Bergström, 1968 (Placeholder for Weinbergina) Briggs   Helmetia Walcott, 1918 Briggs   Kuamaia Hou, 1987 Robiso et   Leanchoilia Walcott, 1912 Robiso et   Liwia Dzik & Lendzion, 1988 Briggs   Marrella Walcott, 1912 (Placeholder for Marrellomorpha) Briggs   Misszhouia Chen et al., 1997 Robiso et al. 1   Naraoia Walcott, 1912 Robiso et al. 1   Nettapezoura Briggs et al., in press Briggs   Paleomerus Størmer, 1956 Paleomerus Størmer, 1956	n 1991; Briggs t al. 1994 gs et al. 1994 n 1991; Briggs t al. 1994 gs et al. 1994	1968 Dzik & Lendzion				Zhao et al. 2002; Hou et al. 2004 Zhao et al. 2002 Hou et al. 2004;
press Briggs   Emeraldella Walcott, 1912 Robiso ell   Eolimulus Bergström, 1968 (Placeholder for Weinbergina) Briggs   Helmetia Walcott, 1918 Briggs   Kuamaia Hou, 1987 Robiso ell   Leanchoilia Walcott, 1912 Robiso   Liwia Dzik & Lendzion, 1988 Briggs   Marrella Walcott, 1912 Briggs   Misszhouia Chen et al., 1997 Robiso   Naraoia Walcott, 1912 Robiso   Nettapezoura Briggs et al., in press Briggs   Paleomerus Størmer, 1956 Briggs	n 1991; Briggs t al. 1994 gs et al. 1994 n 1991; Briggs t al. 1994 gs et al. 1994	1968 Dzik & Lendzion				Zhao et al. 2002; Hou et al. 2004 Zhao et al. 2002 Hou et al. 2004;
press   Press     Emeraldella   Walcott, 1912   Robisso     Eolimulus   Bergström, 1968   et     (Placeholder for Weinbergina)   Helmetia   Walcott, 1918     Helmetia   Walcott, 1918   Brigg     Kuamaia   Hou, 1987   Robisso     Leanchoilia   Walcott, 1912   Robisso     Liwia   Dzik & Lendzion, 1988   Brigg     Marrella   Walcott, 1912   Brigg     Misszhouia   Chen et al., 1997   Robisso     Naraoia   Walcott, 1912   Robisso     Nettapezoura   Briggs et al., in   Briggs     Paleomerus   Størmer, 1956   Briggs	n 1991; Briggs t al. 1994 gs et al. 1994 n 1991; Briggs t al. 1994 gs et al. 1994	1968 Dzik & Lendzion				Zhao et al. 2002; Hou et al. 2004 Zhao et al. 2002 Hou et al. 2004;
Emeraldella Walcott, 1912 et   Eolimulus Bergström, 1968 (Placcholder for Weinbergina) Brigg   Helmetia Walcott, 1918 Brigg   Kuamaia Hou, 1987 Robiso   Leanchoilia Walcott, 1912 Robiso   Liwia Dzik & Lendzion, 1988 Brigg   Marrella Walcott, 1912 Brigg   Misszhouia Chen et al., 1997 Robiso   Naraoia Walcott, 1912 Robiso   Naraoia Walcott, 1912 Briggs   Nettapezoura Briggs et al., in Briggs   Paleomerus Størmer, 1956 Briggs	t al. 1994 gs et al. 1994 on 1991; Briggs t al. 1994 gs et al. 1994	1968 Dzik & Lendzion				Zhao et al. 2002; Hou et al. 2004 Zhao et al. 2002 Hou et al. 2004;
(Placeholder for Weinbergina)     Helmetia Walcott, 1918   Brigg     Kuamaia Hou, 1987   Robiso     Leanchoilia Walcott, 1912   Robiso     Liwia Dzik & Lendzion, 1988   Brigg     Marrella Walcott, 1912   Brigg     Maszchoula Chen et al., 1997   Brigg     Naraoia Walcott, 1912   Robiso     Nettapezoura Briggs et al., in press   Briggs     Paleomerus Størmer, 1956   Paleomerus Størmer, 1956	on 1991; Briggs <i>t al.</i> 1994 gs <i>et al.</i> 1994	1968 Dzik & Lendzion				Zhao et al. 2002; Hou et al. 2004 Zhao et al. 2002 Hou et al. 2004;
Helmetia Walcott, 1918 Brigg   Kuamaia Hou, 1987 Robiso   Leanchoilia Walcott, 1912 Robiso   Liwia Dzik & Lendzion, 1988 Brigg   Marrella Walcott, 1912 Brigg   (Placeholder for Marrellomorpha) Brigg   Misszhouia Chen et al., 1997   Naraoia Walcott, 1912 Robiso   Nettapezoura Briggs et al., in   Press Paleomerus Størmer, 1956	on 1991; Briggs <i>t al.</i> 1994 gs <i>et al.</i> 1994	Dzik & Lendzion				Zhao et al. 2002; Hou et al. 2004 Zhao et al. 2002 Hou et al. 2004;
Kuamaia Hou, 1987   Robiso     Leanchoilia Walcott, 1912   Robiso     Liwia Dzik & Lendzion, 1988   Marrella Walcott, 1912     (Placeholder for Marrellomorpha)   Brigg     Misszhouia Chen et al., 1997   Robiso     Naraoia Walcott, 1912   Robiso     Nettapezoura Briggs et al., in press   Briggs     Paleomerus Størmer, 1956   Paleomerus Størmer, 1956	on 1991; Briggs <i>t al.</i> 1994 gs <i>et al.</i> 1994	Lendzion				Zhao et al. 2002; Hou et al. 2004 Zhao et al. 2002 Hou et al. 2004;
Kuamaia Hou, 1987   Robiso     Leanchoilia Walcott, 1912   Robiso     Liwia Dzik & Lendzion, 1988   Marrella Walcott, 1912     (Placeholder for Marrellomorpha)   Brigg     Misszhouia Chen et al., 1997   Robiso     Naraoia Walcott, 1912   Robiso     Nettapezoura Briggs et al., in press   Briggs     Paleomerus Størmer, 1956   Paleomerus Størmer, 1956	on 1991; Briggs <i>t al.</i> 1994 gs <i>et al.</i> 1994	Lendzion				Zhao et al. 2002; Hou et al. 2004 Zhao et al. 2002 Hou et al. 2004;
Leanchollia Walcott, 1912 et   Liwia Dzik & Lendzion, 1988    Marrella Walcott, 1912 Brigg   (Placeholder for Marrellomorpha) Brigg   Misszhouia Chen et al., 1997   Naraoia Walcott, 1912   Robiso et al.   Nettapezoura Briggs et al., in   Press Paleomerus	rt al. 1994 gs et al. 1994	Lendzion				Zhao et al. 2002; Hou et al. 2004 Zhao et al. 2002 Hou et al. 2004;
Leanchollia walcott, 1912 et   Liwia Dzik & Lendzion, 1988    Marrella Walcott, 1912 Brigg   (Placeholder for Marrellomorpha) Brigg   Misszhouia Chen et al., 1997   Naraoia Walcott, 1912   Robiso et al.   Nettapezoura Briggs et al., in   press Paleomerus	rt al. 1994 gs et al. 1994	Lendzion				Zhao <i>et al.</i> 2002 Hou <i>et al.</i> 2004;
Marrella Walcott, 1912 Brigg   (Placeholder for Marrellomorpha) Brigg   Misszhouia Chen et al., 1997   Naraoia Walcott, 1912   Nettapezoura Briggs et al., in press   Paleomerus Størmer, 1956		Lendzion				Hou et al. 2004;
(Placeholder for Marrellomorpha)   Brigg     Misszhouia Chen et al., 1997      Naraoia Walcott, 1912   Robiso et al., in press     Nettapezoura Briggs et al., in press   Briggs     Paleomerus Størmer, 1956						Hou et al. 2004;
Naraoia Walcott, 1912 Robiso   Nettapezoura Briggs et al., in press Briggs   Paleomerus Størmer, 1956						· · · · · · · · · · · · · · · · · · ·
Naraoia Walcott, 1912 et al. 1   Nettapezoura Briggs et al., in press Briggs   Paleomerus Størmer, 1956	1001 5 1					Steiner et al. 2005
Paleomerus Størmer, 1956	on 1991; Briggs 1994; Zhang <i>et</i> <i>al.</i> 2007			Nedin 1999		Hou <i>et al.</i> 2004; Steiner <i>et al.</i> 2005; Lin 2006; Zhang <i>et al.</i> 2007
	s et al. in press					
(Dlasshalden fan Weinhensing)		Tetlie &				
(Placeholder for Weinbergina)		Moore 2004				
Retifacies Hou et al., 1989						Hou et al. 2004
Sanctacaris Briggs & Collins, 1988 Brigg	gs et al. 1994					
Saperion Hou et al., 1991						Hou et al. 2004
Sidneyia Walcott, 1911 Brigg	gs et al. 1994					Hou et al. 2004
Sinoburius Hou et al., 1991						Hou et al. 2004
Skioldia Hou & Bergström, 1997						Hou et al. 2004; Steiner et al. 2005
Soomaspis Fortey & Theron, 1994					Fortey & Theron 1994	
Tariccoia Hammann et al., 1990					Hammann et al. 1990	
Tegopelte Simonetta & Delle Cave, 1975 Brigg	gs et al. 1994					
Trilobita (Placeholder for						1
Eoredlichia and Olenoides)			Lieberman 2002			
Xandarella Hou et al., 1991			1		+	Hou et al. 2004

*Table 1*. Regional biogeographic occurrence data (presence indicated by reference) for the arachnomorph taxa considered in this study. Presence in a region is indicated by a recent reference.

al. (1990), Robison (1991), Briggs et al. (1994), Fortey & Theron (1994), Nedin (1999), Hagadorn (2002), Zhao et al. (2002), Hou et al. (2004), Tetlie & Moore (2004), Steiner et al. (2005), Lin (2006), Zhang et al. (2007) and Briggs et al. (in press). We grouped these occurrence records into six major tectonic provinces or areas of endemism: 1) Laurentia (including taxa from present day British Columbia, Greenland, Pennsylvania, Utah and Wisconsin); 2) Baltica (Poland and Sweden); 3) Siberia; 4) Australia (in this case the lower Cambrian deposits from Kangaroo Island); 5) Africa (in this case South Africa and Sardinia, which sat close to the margins of the African craton; Meert & Lieberman 2004); and 6) China (in this case Yunnan and Guizhou provinces).

These occurrence data are summarised in Table 1. The assignment of the biogeographic state of the Trilobita to Siberia is based upon the phylogenetic biogeographic analysis of Lieberman (2002), which reconstructed Siberia as the region where eutrilobites originated. Additionally, a hypothetical, ancestral outgroup region (0) was created to provide polarity for the biogeographic character data in the six ingroup regions; see further details below.

Some geographical assignments of taxa remain controversial. Relevant examples include the occurrence records for *Alalcomenaeus*, *Sidneyia* and *Naraoia*. It has been suggested (e.g., Briggs & Collins 1999) that a small number of Chengjiang specimens referred to *Leanchoilia* 

										1	1	1	1	1	1	1	1	1	1	2	2	2	2	2	2	2	2	2	2	3	3	3	3	3	3	3	3	3	3	4	4	4	4
	1	2	3	4	5	6	7	8	9	0	1	2	3	4	5	6	7	8	9	0	1	2	3	4	5	6	7	8	9	0	1	2	3	4	5	6	7	8	9	0	1	2	3
Ancestor (0)	0	0	0	0	0	0	0	0	0	0	0	0	0	0	0	0	0	0	0	0	0	0	0	0	0	0	0	0	0	0	0	0	0	0	0	0	0	0	0	0	0	0	0
Laurentia (1)	1	1	1	2	1	1	2	1	0	1	1	1	1	1	1	1	1	1	1	1	1	0	0	0	0	1	2	1	1	1	1	1	0	0	2	1	1	2	1	2	1	0	0
Baltica (2)	0	0	0	0	0	0	0	0	1	0	0	0	0	0	0	0	0	0	0	0	0	0	0	0	0	1	1	0	0	1	2	1	0	0	0	0	0	0	0	0	0	0	0
Siberia (3)	0	0	0	0	0	0	0	0	0	0	0	0	0	0	0	0	0	0	1	2	1	0	0	0	0	1	1	0	0	1	1	1	0	0	1	0	0	0	0	0	0	0	0
Australia (4)	0	0	0	0	0	0	0	0	0	0	0	0	0	0	0	0	0	0	0	0	0	0	0	0	1	0	0	0	1	0	0	0	0	0	0	0	0	0	0	0	0	0	0
Africa (5)	0	0	0	0	0	0	0	0	0	0	0	0	0	0	0	0	0	0	0	0	0	0	0	0	0	1	1	0	0	1	1	2	1	1	0	0	0	0	0	0	0	0	0
China (6)	1	1	2	1	0	0	1	0	0	0	1	0	0	1	0	0	0	0	1	1	2	1	1	1	1	1	2	2	1	1	1	1	0	0	2	1	2	1	1	1	2	1	1

*Table 2.* Matrix of biogeographical characters and character states used in the analysis of vicariance. State 0 signifies the primitive condition (absent) and states 1 and 2 signify the derived conditions (present). All characters treated as ordered (additive). Characters 5, 6, 8-10, 12, 13, 15-18, 22-24, 33, 34, 42 and 43 are uninformative and were deactivated prior to cladistic analysis.

may be *Alalcomenaeus*, though this assignment has not vet been conclusively determined and several recent publications do not recognise this taxon as occurring in China (Hou *et al.*) 2004; Steiner et al. 2005). Therefore, we do not treat *Alalcomenaeus* as occurring in China in this study. Sidnevia—first described from the Burgess Shale of Laurentia by Walcott (1911) as S. inexpectans—has been reported (Zhang et al. 2002) to occur in the Chengjiang as S. *sinica*, though Briggs *et al.* (in press) challenge this generic assignment. Nevertheless, Briggs *et al.* (in press) argue that S. sinica is similar to Sidneyia inexpectans in many respects and was likely closely related. Hence, we have chosen to include an occurrence record for *Sidneyia* in China. Recently, Lin et al. (2006) and Zhang et al. (2007) challenged Nedin's (1999) identification of Naraoia in the Emu Bay Shale, claiming instead that Nedin's material may represent *Primicaris* or Skania. Nedin's (1999, fig. 2a) figured specimen is somewhat poorly preserved and in general form could be compatible with an interpretation either as Naraoia, Primicaris or Skania. Specimens of Naraoia tend to be larger than specimens of Primicaris and Skania (see sizes for these taxa presented by Zhang et al. 2003; Lin et al. 2006), however, and the size of Nedin's (1999, fig. 2a) figured specimen (ca. 12 mm) from the Emu Bay Shale is within the range of Naraoia, but appears to be too large for the other two taxa. Thus, until decisive Emu Bay Shale specimens present themselves to the contrary, we follow Nedin's (1999) identification of his material from the Emu Bay Shale, South Australia.

We acknowledge the possibility that potential biases may have led to some true taxon occurrence records going unrecognised due to either their missing fossil record (not being fossilised due to taphonomic biases) or their lack of collection to date. This is a challenging problem without a simple solution: how should one weigh negative occurrence evidence? We argue that the distributional patterns considered here could be easily tested, further evaluated and modified, if need be, as new fossil discoveries are made.

We replaced the terminal taxon names on our phylogenetic hypothesis (Hendricks & Lieberman in press) with their associated geographic occurrence data (tectonic provinces 1-6); see Figure 1. Next, unordered Fitch optimisation (Fitch 1971) was used to optimise the geographic states on the tree topology, as described by Lieberman (2000, p. 121-123). This resulted in an area cladogram (see Fig. 1) that could be used to construct a vicariance matrix and a geodispersal matrix, which are respectively designed to discover congruent historical episodes of vicariance and range expansion (Lieberman 2003a). These matrices were constructed and coded from the area cladogram (Fig. 1) following the methodology described by Lieberman (2000, p. 144-150). All characters were treated as ordered (=additive), with a vicariant transition between a region denoted by a transition from state '1' to state '2' in the vicariance matrix; similarly, a transition involving range expansion would be denoted by a transition from state '1' to state '2' in the geodispersal matrix. The vicariance matrix is shown in Table 2 and the geodispersal matrix is shown in Table 3. In both cases, all biogeographic characters for the hypothetical ancestral outgroup region (0) were coded as absent in order to provide polarity to the characters in the ingroup regions. These matrices were used to reconstruct the best supported vicariance and geodispersal topologies using the parsimony criterion, which may be interpreted as follows: on a vicariance tree (or a consensus of multiple trees), the closer two regions sit on the tree, the more recently they were separated (Lieberman 2003a); the closer two regions sit on the geodispersal tree, the more recently they were joined (Lieberman 2003a). Significant amounts of similarity between the two trees may suggest that the same environmental processes responsible for vicariance were also responsible for geodispersal (e.g., cyclic processes such as sea-level change). By contrast,

										1	1	1	1	1	1	1	1	1	1	2	2	2	2	2	2	2	2	2	2	3	3	3	3	3	3	3	3	3	3	4	4	4	4
	1	2	3	4	5	6	7	8	9	0	1	2	3	4	5	6	7	8	9	0	1	2	3	4	5	6	7	8	9	0	1	2	3	4	5	6	7	8	9	0	1	2	3
Ancestor (0)	0	0	0	0	0	0	0	0	0	0	0	0	0	0	0	0	0	0	0	0	0	0	0	0	0	0	0	0	0	0	0	0	0	0	0	0	0	0	0	0	0	0	0
Laurentia (1)	1	1	0	1	1	1	1	1	1	1	1	1	1	1	1	1	1	1	1	0	0	0	0	0	0	1	1	0	1	1	0	0	0	0	1	1	0	1	1	1	0	0	0
Baltica (2)	0	0	0	0	0	0	0	0	2	0	0	0	0	0	0	0	0	0	0	0	0	0	0	0	0	2	0	0	0	1	1	0	0	0	0	0	0	0	0	0	0	0	0
Siberia (3)	0	0	0	0	0	0	0	0	0	0	0	0	0	0	0	0	0	0	2	1	0	0	0	0	0	1	0	0	0	1	0	0	0	0	0	0	0	0	0	0	0	0	C
Australia (4)	0	0	0	0	0	0	0	0	0	0	0	0	0	0	0	0	0	0	0	0	0	0	0	0	2	0	0	0	2	0	0	0	0	0	0	0	0	0	0	0	0	0	C
Africa (5)	0	0	0	0	0	0	0	0	0	0	0	0	0	0	0	0	0	0	0	0	0	0	0	0	0	2	0	0	0	1	0	1	1	1	0	0	0	0	0	0	0	0	C
China (6)	1	1	1	0	0	0	0	0	0	0	2	0	0	2	0	0	0	0	1	0	1	1	1	1	1	1	1	1	1	1	0	0	0	0	1	1	1	0	1	0	1	1	1

*Table 3*. Matrix of biogeographical characters and character states used in the analysis of geodispersal. State 0 signifies the primitive condition (absent) and states 1 and 2 signify the derived conditions (present). All characters treated as ordered (additive). Characters 3-8, 10, 12, 13, 15-18, 20-24, 28, 31-34, 37, 38 and 40-43 are uninformative and were deactivated prior to cladistic analysis.

significant differences between the two trees may suggest that tectonic events, a single profound episode of sea-level rise (or fall), or chance dispersal events may have played more important roles in influencing the observed biogeographic patterns in a given group (Lieberman 2003a); see Lieberman & Eldredge (1996) and Lieberman (1997, 2000) for additional discussion.

The vicariance and geodispersal matrices were managed using WinClada (Nixon 1999-2002) and heuristic parsimony analyses were independently carried out on each matrix using NONA 2.0 (Goloboff 1999). Prior to each parsimony analysis, all uninformative characters were selected and deactivated using WinClada. The matrices were then submitted to NONA for analysis. The tree-bisection reconnection (TBR) algorithm of Swofford & Olsen (1990) was used in NONA to search for most parsimonious tree (MPT) topologies. Each analysis involved 2,500 replications (during each replication, 15 trees were stored in memory for branch-swapping) and space was held in memory to store up to 10,000 trees. After this search, the shortest MPT's were swapped to completion and only unique trees were saved. The command line for this search sequence in NONA is "h10000; h/15; mult\*2500; max\*; unique; sv\* filename.tre sv/;". Ensemble consistency index (CI; Kluge & Farris 1969) and retention index (RI; Farris 1989) values were then computed using NONA's "fit;" command. Saved trees were imported into WinClada for study and nodes lacking character support were collapsed. Additionally, bootstrap (Felsenstein 1985) and jackknife support (Farris et al. 1996) values were calculated for each matrix using NONA (executed through WinClada).

# RESULTS

The parsimony analysis of the vicariance matrix resulted in the discovery of a single most parsimonious tree of length 41 steps (CI = 0.95; RI = 0.93), which is shown in Figure 2A. The

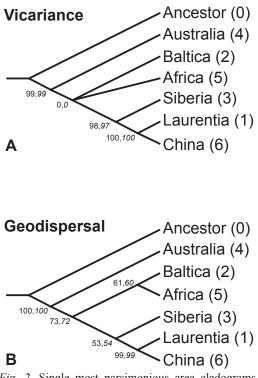
tree is well resolved. Note, however, that no characters support separation of Africa from Baltica, resulting in a collapsed node; thus, it is not clear whether Baltica is positioned basal to Africa, or vice-versa.

The analysis of the geodispersal matrix resulted in the discovery of a single most parsimonious tree of length 24 steps (CI = 0.87, RI = 0.82), which is shown in Figure 2B. This well resolved tree features two major groupings: 1) a monophyletic area composed of Siberia, Laurentia and China; and 2) a sister-area relationship for Baltica and Africa. These two groupings in turn have a sistergroup relationship, with Australia positioned (relatively) one node down the tree.

The vicariance (Fig. 2A) and geodispersal (Fig. 2B) trees are very similar in appearance. Both show a derived sister-area relationship between Laurentia and China and show Siberia one node "down the tree" from this grouping. Further, both show a basal position for Australia. As described above, and shown in Figure 2A-B, the vicariance and geodispersal trees differ only in their relative placements of Baltica and Africa.

# DISCUSSION AND CONCLUSIONS

The results from the analysis of phylogenetic biogeographic patterns in predominantly Cambrian arachnomorphs are rather different from the results that have been observed previously in Cambrian trilobites (Lieberman 2002, 2003a). In particular, the most parsimonious patterns of geodispersal are well resolved for the arachnomorphs (Fig. 2B), whereas the patterns from the trilobites showed relatively little resolution. This suggests that the arachnomorphs experienced significantly more congruent episodes of range expansion during the Cambrian than trilobites did. Another fundamental difference between the biogeographic patterns in arachnomorphs and trilobites involves the association between the faunas of Laurentia and China. These regions are sister areas in both the arachnomorph vicariance and geodispersal



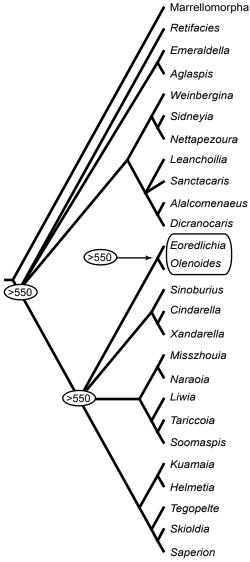
*Fig. 2.* Single most parsimonious area cladograms resulting from modified Brooks Parsimony Analyses of the vicariance (2A; see Table 2) and geodispersal (2B; see Table 3) matrices. Values at nodes are bootstrap (normal type) and jackknife (italicised type) support values. The vicariance tree (2A) is 41 steps in length (CI = 0.95; RI = 0.93); one node is collapsed due to lack of character support. The geodispersal tree is 24 steps in length (CI = 0.87, RI = 0.82) and is completely resolved.

trees (Fig. 2A-B); by contrast, the trilobite faunas of Laurentia and China do not have a close area relationship. Our recovered pattern is part of a more general pattern that other authors have recognised. For instance, of the 112 early Cambrian trilobite taxa from the western Gondwanan margin considered in the study by Alvaro *et al.* (2003, fig. 5), only one genus (Serrodiscus) is found in both Laurentia and China. Similarly, of 94 Middle Cambrian trilobite genera (also from western Gondwana), Alvaro et al. (2003, fig. 6) reported only eight (*Centropleura*, Diplagnostus, Doryagnostus, Hypagnostus, Lejopyge, Oidalagnostus, Peratagnostus and *Ptychagnostus*) common to Laurentia and China. [Of these nine Cambrian trilobite genera, only *Centropleura* belongs to the polymeroid trilobite clade; the other eight taxa are 'miomeroids'. The latter likely had a pelagic lifestyle and consequently were more widely distributed than polymeroids (Laurie 1988; Shergold *et al.* 1990;

Shergold & Laurie 1997)]. By contrast, the Cambrian Burgess Shale-type faunas of Laurentia and China share many elements in common, including arachnomorphs.

Still, on tectonic grounds, it is somewhat unexpected to find such a close area relationship between Laurentia and China (Fig. 2A): these two regions were last in tectonic contact about 750 Ma (see Meert & Lieberman 2004, but also see Veevers et al. 1997 for an alternative breakup time). The close association between Laurentia and China in our area cladograms may be partly related to the fact that the most diverse and well known Cambrian arthropod faunas occur in Laurentia (for example, the Middle Cambrian Burgess Shale biota [e.g., Briggs et al. 1994] and biotas of similar age from Utah [e.g., Robison 1991; Briggs et al. in press]) and China (for example the Chengjiang biota [e.g., Hou et al. 2004]). It has been shown previously that low diversity faunas can sometimes map "down the tree" in phylogenetic biogeographic analyses, causing high diversity faunas to potentially group together (Fortey & Cocks 1992). We acknowledge this potential bias. However, it is worth noting that the close area relationship we recovered here between Laurentia and China does seem to reflect a truly different pattern from the one uncovered in the trilobites. In particular, while the non-trilobite faunas of Laurentia and China share many elements in common (e.g., see discussion above), the trilobites that co-occur in the early Cambrian Chengijiang biota and other early Cambrian or Middle Cambrian Burgess Shale-type faunas in Laurentia share very few elements in common. Further, many non-trilobite arthropod genera (for instance, the arachnomorphs Leanchoilia and Naraoia, as well as Anomalocaris, Branchiocaris, *Canadaspis*, *Isoxys*, *Marrella*, *Tuzoia* and *Waptia*) are widely distributed, and occur in both Laurentia and China. This too, as mentioned above, is very different from the trilobites, which tend to be much more narrowly distributed, except in the case of the agnostoids (Shergold & Laurie 1997). We are not alone in recognising a biotic association between Laurentia and China near the beginning of the Phanerozoic: Waggoner (1999) recovered a biogeographic association between some Ediacaran taxa from southwestern Laurentia and south China, although our data are based on different methods, and other aspects of our results are very different.

When dispersal is minimal or absent, the timing of tectonic events—for example, the age when two regions that are now separated were last joined and homogeneous—can potentially be used to constrain the age of origination of monophyletic groups. For example, studies of



*Fig. 3.* Strict consensus of the 12 most parsimonious trees found in the analysis of Hendricks & Lieberman (in press) with minimum ages of origination (in millions of years ago) mapped at some nodes. Biogeographic data suggest that trilobites (represented here by *Eoredlichia* and *Olenoides*) originated by 550-600 Ma. The derived position of the trilobites in this tree implies that many other arachnomorph taxa must also have originated by no later than 550 Ma.

trilobite palaeobiogeography were used to make inferences about the timing of the Cambrian radiation (e.g., Lieberman 2003b; Meert & Lieberman 2004). This was possible because not only did the vicariance patterns in trilobites match the pattern predicted for the 600-550 Ma breakup of Pannotia, but also there was very limited evidence for any kind of dispersal, congruent or otherwise, in trilobite lineages. By contrast, the congruent patterns of vicariance and geodispersal observed here in arachnomorphs (particularly between Laurentia and China) mean that the tectonic vicariance between these regions does not equate to the last time of contact between their respective faunas. This is because dispersing lineages could recolonise regions after they were no longer in contact geologically. Still, the fact that biogeographic patterns indicate that trilobites likely originated somewhere in the interval of 600-550 Ma (Lieberman 2003a; Lieberman & Meert 2004) can be used as a phylogenetic constraint on the origination time of a whole host of arachnomorph lineages. In particular, these lineages-including the true chelicerates-must have minimally also commenced diverging by 600-550 Ma (Fig. 3).

The failure of Australia to biogeographically group with China also differs from the inferred sequence of late Neoproterozoic and early Cambrian tectonic events (Lieberman & Meert 2004; Meert & Lieberman 2004). This, and the fact that there are very strong similarities between our vicariance and geodispersal trees (Fig. 2A-B), may suggest that in the case of these arachnomorphs, tectonics was not the primary factor that governed diversification. Instead, the processes producing the pattern in the vicariance tree may have been those driving the patterns in the geodispersal tree (Lieberman 2000) and likely included cyclic processes including repeated episodes of sea-level rise and fall.

The palaeobiogeographic patterns described herein also have the potential to inform our understanding of macroevolutionary processes operating during (and immediately prior to) the Cambrian radiation. This is because Cambrian trilobites and many non-trilobite arthropods show not only differing biogeographical patterns, but also different patterns of extinction across the early-Middle Cambrian boundary, as has been noted previously (Conway Morris & Robison 1986; Conway Morris 1989; Lieberman 2003c). These two aspects may be related. Highly endemic early Cambrian trilobites show significant taxonomic turnover at the early-Middle Cambrian boundary (Palmer 1998; Lieberman 2003c), while many other non-trilobite taxa cross this boundary unscathed. This extinction resistance is in fact reflected in the faunal similarities between the early Cambrian Chengjiang fauna of China and other Cambrian faunas in Laurentia, including the Middle Cambrian Burgess Shale fauna of British Columbia and the Middle Cambrian Pioche Shale of Nevada (e.g., Lieberman 2003c). The topic of the causal link between broad geographic range and extinction resistance has been frequently

supported (Eldredge 1979; Stanley 1979; Vrba 1980; Hansen 1982; Gould 2002) and we hypothesise that such an association may have been important for the early evolution and persistence of many metazoan taxa. In particular, the relatively endemic nature of certain early Cambrian trilobites, especially the olenellines, would have made them more susceptible to extinction, whereas by contrast, more broadly distributed Cambrian non-trilobite arthropod taxa would have been naturally extinction resistant. This, however, remains to be studied in greater detail.

### ACKNOWLEDGEMENTS

We thank the Gunther family, Sue Halgedahl, Richard Jarrard and Dick Robison for access to fossil material that proved highly useful to this study. Thanks also go to Derek Briggs, Greg Edgecombe, Rachel Moore and Dick Robison for scientific discussions on Cambrian arthropods. We also thank John Paterson and two anonymous reviewers, whose comments improved this manuscript. This research was supported by NSF EAR-0518976, NSF DEB-0716162, NASA Astrobiology NNG04GM41G, and a Madison and Lila Self Faculty Scholar Award.

### REFERENCES

- ÁLVARO, J.J., ELICKI, O., GEYER, G., RUSHTON, A.W.A. & SHERGOLD, J.H., 2003. Palaeogeographical controls on the Cambrian trilobite immigration and evolutionary patterns reported in the western Gondwana margin. *Palaeogeography, Palaeoclimatology, Palaeoecology 195*, 5-35.
- BERGSTRÖM, J., 1968. Eolimulus, a lower Cambrian xiphosurid from Sweden. Geologiska Föreningens i Stockholm Förhandlingar 90, 489-503.
- BREMER, K., 1988. The limits of amino acid sequence data in angiosperm phylogenetic reconstruction. *Evolution* 42, 795-803.
- BREMER, K., 1994. Branch support and tree stability. *Cladistics 10*, 295-304.
- BRIGGS, D.E.G. & COLLINS, D., 1988. A Middle Cambrian chelicerate from Mount Stephen, British Columbia. *Palaeontology* 31, 779-798.
- BRIGGS, D.E.G. & COLLINS, D., 1999. The arthropod Alalcomenaeus cambricus Simonetta, from the Middle Cambrian Burgess Shale of British Columbia. Palaeontology 42, 953-977.
- BRIGGS, D.E.G., ERWIN, D.H. & COLLIER, F.J., 1994. The fossils of the Burgess Shale. Smithsonian Institution, Washington, 238 p.
- BRIGGS, D.E.G., LIEBERMAN, B.S., HENDRICKS, J.R., HALGEDAHL, S.L. & JARRARD, R.D., in press. Softbodied arthropods from the Middle Cambrian of Utah. *Journal of Paleontology* 82, 238-254.

BUCKLAND, W., 1836. Geology and mineralogy

considered with reference to natural theology. William Pickering, London, Vol. 1, 618 p., Vol 2, 128 p.

- BUDD, G.E., 2002. A palaeontological solution to the arthropod head problem. *Nature* 417, 271-275.
- CHEN J.-Y., EDGECOMBE, G.D. & RAMSKÖLD, L., 1997. Morphological and ecological disparity in naraoiids (Arthropoda) from the Early Cambrian Chengjiang Fauna, China. *Records of the Australian Museum* 49, 1-24.
- CHEN J.-Y., ZHOU G.-Q., ZHU M.-Y. & YEH K.-Y., 1996. The Chengjiang Biota. A Unique Window of the Cambrian Explosion. National Museum of Natural Science, Taichung, 222 p.
- CONWAY MORRIS, S., 1989. The persistence of Burgess Shale-type faunas: implications for the evolution of deeper-water faunas. *Transactions of the Royal Society of Edinburgh: Earth Sciences 80*, 271-283.
- CONWAY MORRIS, S. & ROBISON, R.A., 1986. Middle Cambrian priapulids and other soft-bodied fossils from Utah and Spain. *University of Kansas Paleontological Contributions 117*, 1-22.
- COTTON, T.J. & BRADDY, S.J., 2004. The phylogeny of arachnomorph arthropods and the origin of the Chelicerata. *Transactions of the Royal Society of Edinburgh: Earth Sciences 94*, 169-193.
- DALZIEL, I.W.D., 1997. Neoproterozoic-Paleozoic geography and tectonics: review, hypothesis, environmental speculation. *Bulletin of the Geological Society of America 190*, 16-42.
- DZIK, J. & LENDZION, K., 1988. The oldest arthropods of the East European Platform. *Lethaia* 21, 29-38.
- EBACH, M.C. & EDGECOMBE, G.D., 2001. Biogeography and the nature and timing of the Cambrian radiation. 235-289 in Adrain, J.M., Edgecombe, G.D. & Lieberman, B.S. (eds), *Fossils, phylogeny, and form: an analytical approach.* Kluwer Academic/ Plenum Publishers, New York.
- EDGECOMBE, G.D. & RAMSKÖLD, L., 1999. Relationships of Cambrian Arachnata and the systematic position of Trilobita. *Journal of Paleontology* 73, 263-287.
- ELDREDGE, N., 1979. Alternative approaches to evolutionary theory. *Bulletin of the Carnegie Museum of Natural History* 13, 7-19.
- FARRIS, J.S., 1989. The retention index and rescaled consistency index. *Cladistics* 5, 417-419.
- FARRIS, J.S., ALBERT, V.A., KÄLLERSJÖ, M., LIPSCOMB, D. & KLUGE, A.G., 1996. Parsimony jackknifing outperforms neighbor-joining. *Cladistics 12*, 99-124.
- FELSENSTEIN, J., 1985. Confidence limits on phylogenies: an approach using the bootstrap. *Evolution 39*, 783-791.
- FITCH, W.M., 1971. Toward defining the course of evolution: minimum change for a specific tree topology. *Systematic Zoology 20*, 406-416.
- FORTEY, R.A. & COCKS, L.R.M., 1992. The early

Palaeozoic of the North Atlantic region as a test case for the use of fossils in continental reconstruction. *Tectonophysics 206*, 147-158.

- FORTEY, R.A. & THERON, J.N., 1994. A new Ordovician arthropod, *Soomapsis*, and the agnostid problem. *Palaeontology* 37, 841-861.
- GOLOBOFF, P., 1999. NONA, version 2.0. Published by the author, Tucumán.
- Gould, S.J., 2002. *The structure of evolutionary theory*. Belknap Press, Cambridge, 1432 p.
- HAGADORN, J.W., 2002. Burgess Shale-type localities: the global picture. 91-116 in Bottjer, D.J., Etter, W., Hagadorn, J.W. & Tang, C. (eds), *Exceptional Fossil Preservation: A Unique View on the Evolution* of Marine Life. Columbia University Press, New York.
- HALL, J., 1862. A new crustacean from the Potsdam Sandstone. *Canadian Naturalist* 7, 443-445.
- HAMMANN, W., LASKE, R. & PILLOLA, G.L., 1990. *Tariccoia arrusensis* n. g. n. sp., an unusual trilobitelike arthropod. Rediscovery of the "phyllocarid" beds of Taricco (1922) in the Ordovician "Puddinga" sequence of Sardinia. *Bolletino della Società Paleontologica Italiana 29*, 163-178.
- HANSEN, T.A., 1982. Modes of larval development in early Tertiary neogastropods. *Paleobiology 8*, 367-377.
- HENDRICKS, J.R. & LIEBERMAN, B.S., in press. New phylogenetic insights into the Cambrian radiation of arachnomorph arthropods. *Journal of Paleontology*.
- HOFFMAN, P.F., 1991. Did the breakout of Laurentia turn Gondwana inside out? *Science 252*, 1409-1412.
- HOFFMAN, P.F., KAUFMAN, A.J., HALVERSON, G.P. & SCHRAG, D.P., 1998. A Neoproterozoic snowball Earth. *Science* 281, 1342-1346.
- Hou X.-G., 1987. Three new large arthropods from the Lower Cambrian, Chengjiang, eastern Yunnan. *Acta Palaeontologica Sinica* 26, 272-285.
- Hou X.-G., ALDRIDGE, R.J., BERGSTRÖM, J., SIVETER, D.J., SIVETER, D.J. & FENG X.-H., 2004. The Cambrian Fossils of Chengjiang, China: The Flowering of Early Animal Life. Blackwell Science Ltd., Malden, 233 p.
- Hou X.-G. & BERGSTRÖM, J., 1997. Arthropods of the Lower Cambrian Chengjiang fauna, southwest China. *Fossils and Strata* 45, 1-116.
- Hou X.-G., CHEN J.-Y. & LU H.-Z., 1989. Early Cambrian new arthropods from Chengjiang, Yunnan. *Acta Palaeontologica Sinica 28*, 42-57.
- HOU X.-G., RAMSKÖLD, L. & BERGSTRÖM, J., 1991. Composition and preservation of the Chengjiang fauna - a Lower Cambrian soft-bodied biota. *Zoologica Scripta 20*, 395-411.
- KLUGE, A.G. & FARRIS, J.S., 1969. Quantitative phyletics and the evolution of anurans. *Systematic Zoology 18*, 1-32.
- KNOLL, A.H., 1996. Daughter of time. Paleobiology

22, 1-7.

- LAURIE, J.R., 1988. Revision of some Australian Ptychagnostinae (Agnostida, Cambrian). *Alcheringa 12*, 169-205.
- LIEBERMAN, B.S., 1997. Early Cambrian paleogeography and tectonic history: a biogeographic approach. *Geology 25*, 1039-1042.
- LIEBERMAN, B.S., 1999. Systematic revision of the Olenelloidea (Trilobita, Cambrian). Bulletin of the Yale University Peabody Museum of Natural History 45, 1-150.
- LIEBERMAN, B.S., 2000. Paleobiogeography: using fossils to study global change, plate tectonics, and evolution. Kluwer Academic Press/Plenum Publishing, New York, 208 p.
- LIEBERMAN, B.S., 2001. Phylogenetic analysis of the Olenellina Walcott, 1890 (Trilobita, Cambrian). *Journal of Paleontology* 75, 96-115.
- LIEBERMAN, B.S., 2002. Phylogenetic analysis of some basal early Cambrian trilobites, the biogeographic origins of the Eutrilobita, and the timing of the Cambrian radiation. *Journal of Paleontology* 76, 692-708.
- LIEBERMAN, B.S., 2003a. Biogeography of the Trilobita during the Cambrian radiation: deducing geological processes from trilobite evolution. *Special Papers in Palaeontology* 70, 59-72.
- LIEBERMAN, B.S., 2003b. Taking the pulse of the Cambrian radiation. *Integrative and Comparative Biology* 43, 229-237.
- LIEBERMAN, B.S., 2003c. A new soft-bodied fauna: the Pioche Formation of Nevada. *Journal of Paleontology* 77, 674-690.
- LIEBERMAN, B.S. & ELDREDGE, N., 1996. Trilobite biogeography in the Middle Devonian: geological processes and analytical methods. *Paleobiology* 22, 66-79.
- LIEBERMAN, B.S. & MEERT, J.G., 2004. Biogeography and the nature and timing of the Cambrian radiation. 79-90 in Lipps, J.H. & Waggoner, B.M. (eds), *Neoproterozoic-Cambrian biological revolutions*. Paleontological Society Papers, Volume 10.
- LIN J.-P., 2006. Taphonomy of naraoiids (Arthropoda) from the Middle Cambrian Kaili biota, Guizhou Province, south China. *Palaios 21*, 15-25.
- LIN J.-P., GON III, S.M., GEHLING, J.G., BABCOCK, L.E., ZHAO Y.-L., ZHANG X.-L., HU S.-X., YUAN J.-L., YU M.-Y. & PENG, J., 2006. A *Parvancorina*-like arthropod from the Cambrian of south China. *Historical Biology 18*, 33-45.
- MEERT, J.G. & LIEBERMAN, B.S., 2004. A palaeomagnetic and palaeobiogeographic perspective on latest Neoproterozoic and early Cambrian tectonic events. *Journal of the Geological Society of London 161*, 1-11.
- NEDIN, C., 1999. *Anomalocaris* predation on nonmineralized and mineralized trilobites. *Geology* 27, 987-990.

- NIXON, K.C., 1999-2002. *WinClada, version 1.00.08*. Published by the author, Ithaca.
- PALMER, A.R., 1998. Terminal early Cambrian extinction of the Olenellina: documentation from the Pioche Formation, Nevada. *Journal of Paleontology* 72, 650-672.
- PETERSON, K.J., LYONS, J.B., NOWAK, K.S., TAKACS, C.M., WARGO, M.J. & MCPEEK, M.A., 2004. Estimating metazoan divergence times with a molecular clock. *Proceedings of the National Academy of Sciences of the United States of America* 101, 6536-6541.
- RAASCH, G.O., 1939. Cambrian Merostomata. Geological Society of America, Special Papers 19, 1-146.
- ROBISON, R.A., 1991. Middle Cambrian biotic diversity: examples from four Utah Lagerstätten. 77-98 in Simonetta, A. & Conway Morris, S. (eds), *The Early Evolution of Metazoa and the Significance of Problematic Taxa*. Cambridge University Press, Cambridge.
- SCHOLTZ, G. & EDGECOMBE, G.D., 2006. The evolution of arthropod heads: reconciling morphological, developmental and palaeontological evidence. *Development Genes and Evolution 216*, 395-415.
- SHERGOLD, J.H., 1977. Classification of the trilobite Pseudagnostus. Palaeontology 20, 69-100.
- SHERGOLD, J.H., 1988. Review of trilobite biofacies distributions and the Cambrian-Ordovician boundary. *Geological Magazine* 125, 363-380.
- SHERGOLD, J.H., 1991. Protaspid and early meraspid growth stages of the eodiscid trilobite *Pagetia* ocellata Jell, and their implication for classification. *Alcheringa* 15, 65-86.
- SHERGOLD, J.H. & LAURIE, J.R., 1997. Introduction to the Suborder Agnostina. 331-384 in Kaesler, R.L. (ed.), *Treatise on Invertebrate Paleontology, Part O, Arthropoda 1, Trilobita, Revised.* Geological Society of America, Boulder and University of Kansas Press, Lawrence.
- SHERGOLD, J.H., LAURIE, J.R. & SUN X., 1990. Classification and review of the trilobite order Agnostida Salter, 1864: an Australian perspective. Bureau of Mineral Resources, Geology and Geophysics, Report 296, 1-92.
- SIMONETTA, A.M., 1970. Studies on non trilobite arthropods of the Burgess Shale (Middle Cambrian). *Palaeontographica Italica 56*, 35-45.
- SIMONETTA, A.M. & DELLE CAVE, L., 1975. The Cambrian non trilobite arthropods from the Burgess Shale of British Columbia. A study of their comparative morphology, taxonomy, and evolutionary significance. *Palaeontographica Italica 69*, 1-37.
- STANLEY, S.M., 1979. *Macroevolution*. W.H. Freeman, San Francisco, 332 p.
- STEINER, M., ZHU M., ZHAO Y. & ERDTMANN, B.-D., 2005. Lower Cambrian Burgess Shale-type fossil

associations of South China. *Palaeogeography*, *Palaeoclimatology*, *Palaeoecology* 220, 129-152.

- STØRMER, L., 1956. A Lower Cambrian merostome from Sweden. Arkiv för Zoologi, serie 2, 9, 507-514.
- SWOFFORD, D.L. & OLSEN, G.J., 1990. Phylogeny reconstruction. 411-501 in Hillis, D.M. & Moritz, C. (eds), *Molecular Systematics*. Sinauer Associates, Inc., Sunderland.
- TETLIE, O.E. & MOORE, R.A., 2004. A new specimen of *Paleomerus hamiltoni* (Arthropoda; Arachnomorpha). *Transactions of the Royal Society* of Edinburgh: Earth Sciences 94, 195-198.
- VEEVERS, J.J., WALTER, M.R. & SCHEIBNER, E., 1997. Neoproterozoic tectonics of Australia-Antarctica and Laurentia and the 560 Ma birth of the Pacific Ocean reflect the 400 m.y. Pangean supercycle. *Journal of Geology 105*, 225-242.
- VRBA, E.S., 1980. Evolution, species and fossils: how does life evolve? *South African Journal of Science* 76, 61-84.
- WAGGONER, B., 1999. Biogeographic analyses of the Ediacara biota: a conflict with paleotectonic reconstructions. *Paleobiology* 25, 440-458.
- WALCOTT, C.D., 1911. Cambrian Geology and Paleontology II. Middle Cambrian Merostomata. Smithsonian Miscellaneous Collections 57, 17-40.
- WALCOTT, C.D., 1912. Cambrian Geology and Paleontology II. Middle Cambrian Branchiopoda, Malacostraca, Trilobita and Merostomata. *Smith-sonian Miscellaneous Collections* 57, 145-228.
- WALCOTT, C.D., 1918. Geological explorations in the Canadian Rockies. Explorations and fieldwork of the Smithsonian Institution in 1917. *Smithsonian Miscellaneous Collections* 68, 4-20.
- WILLS, M.A., BRIGGS, D.E.G., FORTEY, R.A., WILKINSON, M. & SNEATH, P.H.A., 1998. An arthropod phylogeny based on fossil and recent taxa. 33-105 in Edgecombe, G.D. (ed.), *Arthropod Fossils and Phylogeny*. Columbia University Press, New York.
- ZHANG X.-L., HAN J. & SHU D., 2002. New occurrence of the Burgess Shale arthropod *Sidneyia* in the Early Cambrian Chengjiang Lagerstätte (South China), and revision of the arthropod *Urokodia*. *Alcheringa 26*, 1-8.
- ZHANG X.-L., HAN J., ZHANG Z.-F., LIU H.-Q. & SHU D.-G., 2003. Reconsideration of the supposed naraoiid larva from the Early Cambrian Chengjiang lagerstätte, south China. *Palaeontology* 46, 447-465.
- ZHANG X.-L., SHU D.-G. & ERWIN D.H., 2007. Cambrian naraoiids (Arthropoda): morphology, ontogeny, systematics, and evolutionary relationships. *Paleontological Society Memoir 68*, 1-52.
- ZHAO Y., YUAN J., ZHU M., YANG R., QUO Q., PENG J. & YANG X., 2002. Progress and significance in research on the early Middle Cambrian Kaili biota, Guizhou Province, China. *Progress in Natural Science 12*, 649-654.